

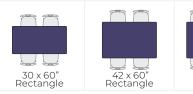
INNOVATIVE DESIGNS FOR CREATIVE SPACES®

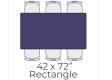
Wood Art tables

Muse Solid Wood Art Tables



Table Top Shapes





Work Surface Options





Fusion Maple

HPL Top:

1¼" Thick, 45 lb. density particleboard, premium scratch & stain resistant laminate, with matching mechanically fastened vinyl edge banding.

www.alliedusa.com

(904) 359-0386

Muse Solid Wood Art Tables



Allied Muse Art Tables

Features

- Eco-friendly Parawood construction
- Premium Thru-Bolt leg fastening system
- Superior stability and wobble resistance
- Choice of HPL or solid wood work surfaces
- Easy assembly with metal inserts
- Available in three work surface heights:
 - 30" Standard
 - 26" Low range (Order ATLR)
 - 34" High range (Order ATHR)

Specifications

Work Surface Options:

High Pressure Laminate (HPL) 1¼" thick 45 lb. density particleboard with sealed backer, metal mounting inserts and vinyl edge banding. (Order FM)

Solid 1¾" Parawood Butcher Block table top with bull nose edges and metal mounting inserts. (Order HM)

Leg & Frame Construction: 1³/₄" Parawood leg bases support 1¹/₄" Parawood uprights. 1¹/₄" cross support attaches to uprights using a unique bolt-connected mortise & tenon joint for enduring stability.

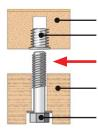


Table Top Substrate: HPL or Solid Wood Factory-Installed Threaded Insert Nut **'Steel-On-Steel' Attachment For Superior**

Strength And Stability Solid Wood Table Top Support Frame

Mounting Bolt





Model No.	Description Shape and Size	Weight
AT3060FM	30x60" Art Table. Solid Hardwood Frame with HPL Top	125
AT4260FM	42x60" Art Table. Solid Hardwood Frame with HPL Top	139
AT4272FM	42x72" Art Table. Solid Hardwood Frame with HPL Top	150
AT4260HM	42x60" Art Table. Solid Hardwood Frame with Solid Hardwood Top	169
AT4272HM	42x72" Art Table. Solid Hardwood Frame with Solid Hardwood Top	197