

ENGINEER OF LIGHT.



fitted with

work equipment connected load power consumption luminous flux luminous efficacy light color color rendering index (CRI) glare-free system of protection class of protection technology usage luminaire body lamp cover weight (net) mains supply

design fastening dimension special features

LED

electronic driver 120-240V: 50/60Hz approx. 43 W approx. 3700 lm approx. 86 lm/W neutral white, approx. 5000 K > 80 structured screen IP 20 Т switchable rocker switch aluminium/plastic, anodized, aluminium colored anodized structured screen approx. 4.1 kg (9.04 lbs) connection box, built-in plug GST 18i3F REV mounted version lamp bracket (accessory) A=1199 mm (47.20") through-wired



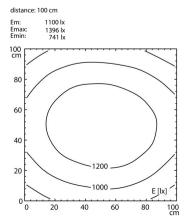


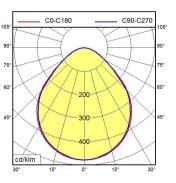
GST 18i3F REV

illuminance

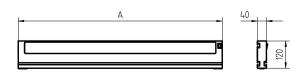








measurements in mm



Errors and technical changes excepted. Images can vary from original. Photometric and electrical data may vary due to component tolerances.