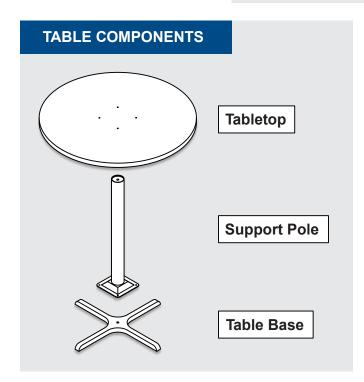
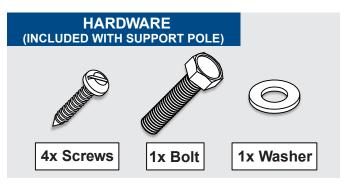


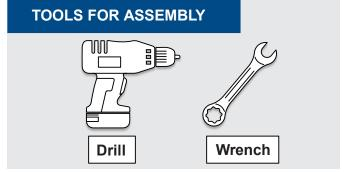
## **ASSEMBLY INSTRUCTIONS**

Bar/Counter Height Restaurant & Lunchroom Tables

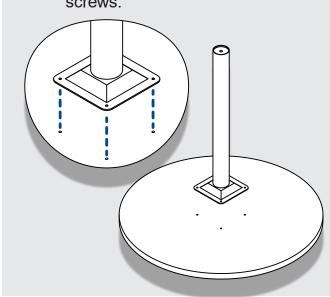
Models: 695799, 695800, 695801, 695802, 695803, 695804 695805, 695806, 695807, 695808, 695809, 695810 Add Color Suffix: MH (Mahogany), OK (Oak), GY (Gray), CL (Charcoal)

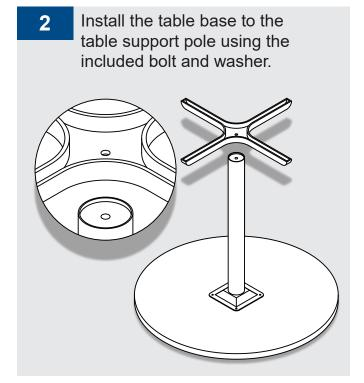






Install Table support pole to the pre-marked holes on the tabletop using the 4 included screws.





If your table came with two poles and bases then repeat steps 1 and 2. Once completed, turn your table over.

Congratulations, your table is now assembled and ready to be used!